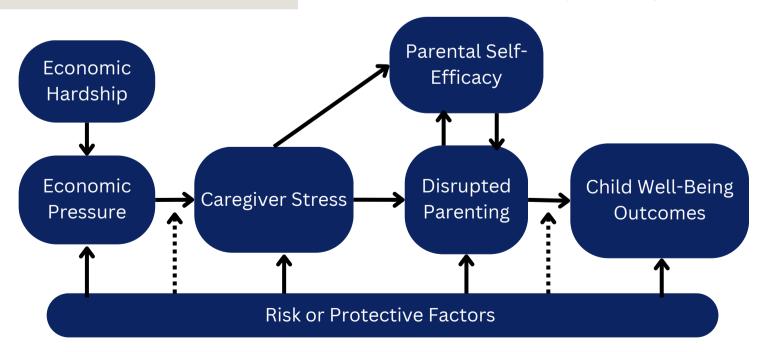
The Path to Economic Security & Family Well-Being in Colorado Pata Insights to inform policy and practice

To achieve family well-being, we must achieve financial well-being.

Research consistently shows that financial supports can reduce child maltreatment and strengthen families. Promoting policies and practices that help families achieve economic security is an actionable opportunity for cross-system investment and impact.

The Link Between Economic Insecurity and Child Maltreatment

The <u>Family Stress Model of economic hardship</u> is used to explain the link between economic insecurity and family well-being. When economic and material hardship occurs, caregivers experience increased stress, which can lead to depression, a sense of powerlessness, and less nurturing caregiver-child relationships, which can then lead to child maltreatment. **Economic and concrete supports act as protective factors to interrupt this cycle and create sustained opportunities for family well-being.**





Key Data Points on Maltreatment and Economic Insecurity



of <u>maltreatment</u> <u>allegations</u> in Colorado are for **neglect**.

Of these, only 23% are substantiated.



9.9% of children substantiated for maltreatment within 12 months had a repeat occurrence of maltreatment, showing the supports offered did not address the **root cause** issues.

Low-income families experiencing just one <u>material hardship</u> are



more likely to have a neglect investigation.

Child Neglect Definition

- 49 states (including Colorado) include the failure to provide necessities as a part of child neglect
- Colorado's definition of neglect is a failure of a parent, guardian, or other caregiver to provide for a child or youth's basic needs, including physical (e.g., nutrition, clothing, and housing), medical, educational, and emotional.

Colorado <u>does not</u> exempt families' financial inability to provide from their definition of neglect.

Experiences of Poverty



1 in 8 Colorado children <u>under</u> <u>five live in **poverty**</u>



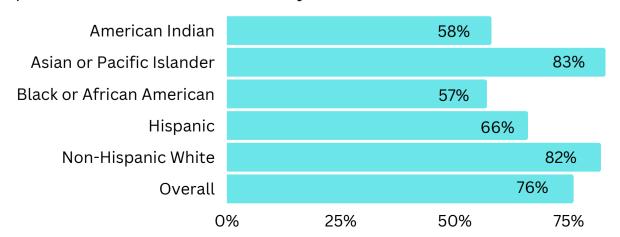
For Black and African American children, the rate is 1 in 4, showing significant racial **disparity.**

Resource Security



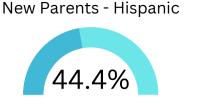
3 in 4 new Colorado parents <u>report being able to obtain key</u> <u>concrete support needs</u>, such as food and housing. However, racial

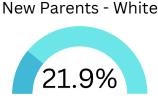
disparities persist. American Indian, Black and African American, and Hispanic postpartum individuals are less likely to obtain these resources when needed.



100%

Difficulty in finding child care predicted maternal neglect greater than mental health or substance use (Yang et al., 2016)



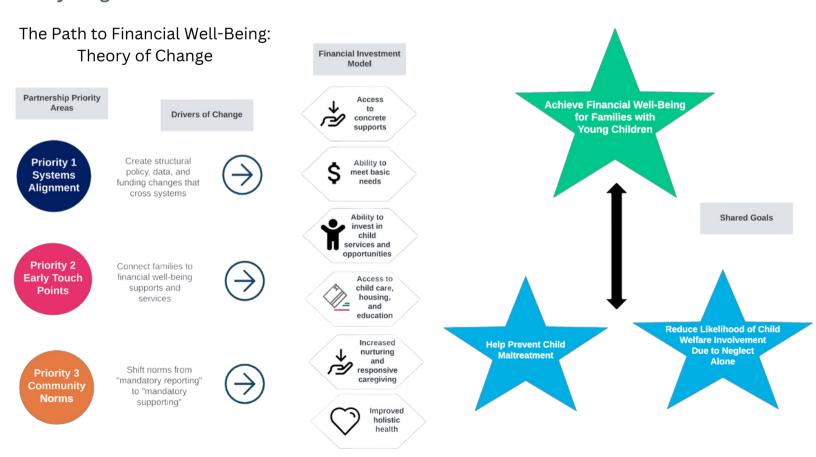


In Colorado, 44% of new parents who identify as Hispanic report <u>not being able to afford child care</u> since the pandemic for their children ages 0 - 3, compared to 22% of new parents who identify as white.

Economic injustice and racial injustice are <u>connected</u>. Poverty is experienced by families of color at higher rates. Structural racism and systemic inequities fuel poverty, which contributes to racial disparities in child welfare involvement.

Poverty Does Not Equal Neglect

The <u>Family Investment Model</u> is used to explain how economic and concrete supports can help prevent child maltreatment and strengthen families. When families have access to concrete supports and resources to meet their basic needs, they are better able to engage child services, child care, housing, and educational opportunities, and provide more nurturing caregiver-child relationships. Together, this can lead to improved family health and decreased rates of child maltreatment. The Colorado Partnership for Thriving Families is working to identify and activate strategies in systems alignment, early touch points, and community norms that can drive toward the shared goal of financial well-being for families with young children.



Policy and Practice Strategies to Strengthen Families

Research is converging on <u>major concrete</u> and <u>economic supports</u> that can—and do—disrupt the link between economic insecurity and child maltreatment. These supports require cross-system policy and practice investment to activate. **We invite you to join this collective effort.**

Policy or Practice Strategy

Evidence of Success (select examples)

Current Colorado Efforts (select examples)

Cash Assistance (TANF, Guaranteed Income, Child Support Payments) Increases in TANF caseloads are associated with significant decreases in neglect cases and foster care placements (Ginther & Johnson-Motoyama, 2017).

A \$1,000 increase in Guaranteed Income improved housing outcomes for single mothers and their children (Pilkauskas & Michelmore, 2019).

Counties, such as Bent,
Costilla, Crowley, Huerfano,
Las Animas, and Sedgewick
have over 10% of their
children receiving TANF. The
Colorado average is 3.5% of
children receiving TANF.

HB22-1259 modifies the
Colorado Works Program to
increase basic cash
assistance and better
support families, with the
goal of reducing the "cliff
effect" as parents move
toward economic security.

Tax Credits (Child Tax, EITC) Earned Income Tax Credit (EITC) and Child Tax Credit (CTC) payments are associated with lower state-level rates of child maltreatment reports. For each \$1000 per tax refund, state-level rates of reported maltreatment declined up to 4 weeks following refund payments by 5% (Kovski et al., 2022).

There was a 41.4% reduction in childhood poverty across the state with implementation of the expanded CTC.
CTC does not count toward income for tax purposes, or eligibility for support.

Housing Supports and Subsidies

Households likely to experience a foreclosure filing in the next 6–12 months are at a 70% greater risk of a child welfare investigation than households that are not (Berger et al., 2015)

Multiple House and
Senate Bills from
2021 and 2022
created grants to
increase the number
of affordable housing
units in Colorado.

Paid Family Leave

Paid Family Leave is associated with improved postpartum mental health (<u>Doran et al., 2020</u>).

Access to Paid Family Leave can improve maternal postpartum health care engagement, especially for individuals of color (Steenland et al., 2021).

Paid Family Leave helps new parents bond with their babies, build foundations for healthy attachment, and develop positive caregiver skills (Ruhm, 2011).

Colorado Paid Family
and Medical Leave
Insurance Act will
begin January 1,
2024, offering 12
weeks paid family
leave with an
additional four weeks
for pregnancy or
childbirth
complications.

Maximum weekly benefit \$1100

Minimum Wage Increases

Increases in minimum wage leads to a decline in overall child maltreatment reports. A \$1 increase results in a 9.6% decline in child neglect reports, specifically concentrated among young children 0-5 (Raissian & Bullinger, 2017)

Minimum wage increases have improved infant health and reduced child abuse and teenage pregnancy (<u>Raissian & Bullinger, 2017</u>).

In states without a \$15 minimum wage, public supports programs for underpaid workers and their families make up 42% of total spending.

Colorado minimum
wage in 2023 is at
\$13.65 per hour or
\$10.63 per hour for
tipped wage
employees.

Child Care Subsidies / Affordable Child Care States with flexible child care subsidy policies have fewer removals by child welfare than other states (Meloy et al., 2015).

Caregivers with unreliable emergency child care are more likely to show increased neglectful behaviors (<u>Ha et al.</u>, <u>2015</u>).

Colorado Child Care
Assistance Program
helps families find noand low-cost child
care assistance.
Eligibility is set by
each county.

Universal Preschool launched in the 2023-2024 school year for children aged 4.

Addressing the Cliff Effect

34% of families report "strategizing" ways to stay on child care subsidies, including not taking additional hours at work, not accepting a raise, declining a job offer, not getting married or changing the family structure, or not accepting child support (East & Roll, 2010), in fear of losing needed supports (the cliff effect).

The Colorado Cliff
Effect Pilot Program,
turned the cliff into a
slope by slowly
increasing child care
payments rather than
removing all
subsidized payments
at once.

SNAP and WIC Enrollment and Expansion

As SNAP benefits increase, there is a marked reduction in child welfare involvement and use of foster care (Johnson-Motoyama, et al, 2022).

84% of eligible individuals in Colorado <u>participated</u> <u>in SNAP</u>.

Sufficient Unemployment Benefits

A 1% point increase in the unemployment rate causes a 20% increase in child neglect (Brown & De Cao, 2018).

During the Great Recession, states that offered longer extensions to unemployment benefits had a reduced rate of substantiated neglect (Brown & De Cao, 2020).

SB22-234 was passed to improve & expand unemployment benefits. It aims to address the cliff effect by allowing those that are unemployed to seek part-time work without losing benefit eligibility.

Workforce and Education Supports Counties have lower reports of child maltreatment when children have a greater chance of moving up the income ladder (economic mobility), independent of poverty rates and income inequality (Bullinger et al., 2022).

64.8% of Colorado children under 6 have all parents in the workforce.

Colorado
Department of
Education Office of
Adult Education
Initiatives manages
two competitive
grant programs
focused on
supporting adults in
reaching educational
and career goals.

Medicaid Expansion / Affordable Health Care Since the 2014 Medicaid expansions, infant mortality rates have reduced significantly for Black and Hispanic infants (Constantin & Wehby, 2023), illustrating the ability of Medicaid to support the health care needs of new parents and children.

Medicaid covers 1 in 4 Coloradans in 2023 including 43% of the state's children and 43% of births.

1 in 4 uninsured Coloradans is an immigrant without documentation.

It is estimated that in 2019, 361,000
Coloradans were still uninsured with estimates of 24.3% being eligible for Medicaid.



Learn more and get involved: <u>www.copartnershipforthrivingfamilies.org</u>

References

Annie E. Casey Foundation. (2023). *Data center: Children receiving TANF basic cash assistance in Colorado*. https://datacenter.aecf.org/data/tables/9840-children-receiving-tanf-basic-cash-assistance#detailed/5/1214-1277/false/2048,574,1729,37,871,870,573,869,36,868/any/19146

Annie E. Casey Foundation. (2023). *Data center: Children under 5 enrolled in WIC in Colorado*. https://datacenter.aecf.org/data/line/9841-children-under-5-enrolled-in-wic? loc=7&loct=5#2/any/false/2048,574,1729,37,871,870,573,869,36,868/asc/any/19147

Annie E. Casey Foundation. (2023). *Data center: Children under 6 with all parents in the labor force in Colorado*. https://datacenter.aecf.org/data/tables/9485-children-under-6-with-all-parents-in-the-labor-force#detailed/2/any/false/2454,2026,1983,1692,1691,1607,1572,1485,1376,1201/any/18634,18635

Annie E. Casey Foundation. (2023). *Data center: Children living in low-income households where no adults work in Colorado*. https://datacenter.aecf.org/data/tables/5046-children-living-in-low-income-households-where-no-adults-work?loc=31&loct=2#detailed/2/7/false/2048,1729,37,871,870,573,869,36,868,867/any/11450,11451

Berger, L. M., Font, S. A., Slack, K. S. & Waldfogel, J. (2017). Income and child maltreatment in unmarried families: Evidence from the earned income tax credit. *Review of the Economics of the Household, 15*, 1345-1372. https://doi.org/10.1007/s11150-016-9346-9

Bimestefer, K., Flores-Brennan, A., Silva, B., & Reiter, R. (February 15, 2023). *Health care and Medicaid in Colorado*. Colorado Department of Health Care Policy & Financing. https://hcpf.colorado.gov/sites/hcpf/files/HCPF%20101_New%20Legislator%20Welcome_2023.pdf

Brown, D. & De Cao, E. (2018). The impact of unemployment on child maltreatment in the United States. University of Essex, Institute for Social and Economic Research (ISER), ISER Working Paper Series No. 2018-04. http://hdl.handle.net/10419/200368

Brown, D. & De Cao, E. (March 19, 2020). Child maltreatment, unemployment, and safety nets. SSRN. https://dx.doi.org/10.2139/ssrn.3543987

Brown, E. C., Garrison, M. M., Bao, H., Qu, P., Jenny, C., & Rowhani-Rashbar, A. (2019). Assessment of rates of child maltreatment in states with Medicaid expansion vs states without Medicaid expansion. *JAMA Network Open, 2*(6), e195529. doi: 10.1001/jamanetworkopen.2019.5529

https://www.ncbi.nlm.nih.gov/pmc/articles/PMC6575148/

Bullinger, L. R., Raissian, K. M., & Schneider, W. (2022). The power of the future: Intergenerational income mobility and child maltreatment in the United States. *Child Abuse & Neglect*, 130(4), 105175. https://doi.org/10.1016/j.chiabu.2021.105175

Colorado Department of Early Childhood. (2023). *Colorado child care assistance program for families*. https://cdec.colorado.gov/colorado-child-care-assistance-program-for-families

Colorado Department of Early Childhood. (2023). *Universal preschool Colorado*. https://cdec.colorado.gov/universal-preschool-colorado

Colorado Department of Education. (2023, updated August 31, 2020). *Adult Education Initiative Home: Grantees*. https://www.cde.state.co.us/cdeadult/grantees

Colorado Department of Human Services. (2023). *CDHS Community Performance Center: Public data*. https://colorado.rom.socwel.ku.edu

Colorado Department of Human Services. (2023). *CO4Kids: Neglect*. <u>https://co4kids.org/child-abuse-neglect/types-of-abuse/neglect/</u>

Colorado Department of Labor and Employment. (2023). 2023 Colorado state minimum wage. https://cdle.colorado.gov/wage-and-hour-law/minimum-wage

Colorado Department of Public Health & Environment. (2023). Health eMoms 2020 Survey Data. https://cdphe.colorado.gov/center-for-health-and-environmental-data/survey-research/health-emoms/health-emoms-2020-survey-data

Colorado HB 22-1259. https://leg.colorado.gov/sites/default/files/2022a_1259_signed.pdf

Colorado Health Institute. (January 27, 2020, updated March 10, 2023). ACA at 10 years: Medicaid expansion in Colorado. https://www.coloradohealthinstitute.org/research/aca-ten-years-medicaid-expansion-colorado

Colorado Health Institute. (August 16, 2021). Expanded tax credit likely to reduce child poverty in Colorado by 40 percent – for now. https://www.coloradohealthinstitute.org/blog/expanded-tax-credit-likely-reduce-child-poverty-colorado-40-percent-now

Colorado Paid Family and Medical Leave Insurance Act.§ 8-13.3-501 et seq., C.R.S. https://drive.google.com/file/d/18k8lo6yKHTgyk970xZnPn1o2alqXnYAa/view

Colorado SB 22-234. https://leg.colorado.gov/sites/default/files/2022a 234 signed.pdf

Community Attributes. (2023). Community opportunity map. Casey Family Programs. https://community-opportunity-map.casey.org/

Conrad, A., Gamboni, C., Johnson, V., Wojciak, A. S., & Ronnenberg, M. (2020). Has the US child welfare system become an informal income maintenance programme? A literature review. Child Abuse Review, 29(6), 529-543. https://doi.org/10.1002/car.2607

Constantin, J., & Wehby, G. L. (2023). Effects of Recent Medicaid Expansions on Infant Mortality by Race and Ethnicity. American journal of preventive medicine, 64(3), 377–384. https://doi.org/10.1016/j.amepre.2022.09.026

Chapin Hill. (2023). A key connection: Economic stability and family well-being. https://www.chapinhall.org/project/a-key-connection-economic-stability-and-family-well-being/

Division of Family and Medical Leave Insurance Program. (2023). *Proposed/adopted rules*. Colorado Department of Labor and Employment. https://famli.colorado.gov/proposed/adopted-rules

Division of Housing. (2023). Annual public report on the funding of affordable housing preservation and production 2021-22.

Colorado Department of Local Affairs. https://drive.google.com/file/d/16E--73ED-22FrrbBryVzrAKL6fVeUQ_Q/view?pli=1

Doran, E. L., Bartel, A. P., Ruhm, C. J., & Waldfogel, J. (2020). California's paid family leave law improves maternal psychological health. *Social Science Medical, 256*, 113003. doi: 10.1016/j.socscimed.2020.113003. https://pubmed.ncbi.nlm.nih.gov/32464413/

East, J. F. & Roll, S. (2010). *Child care and low income families: Coping with the cliff effect*. The Women's Foundation of Colorado. https://www.wfco.org/document.doc?id=58

Economic Policy Institute. (January 26, 2021, updated February 19, 2021). Why the U.S. needs a \$15 minimum wage: How the Raise the Wage Act would benefit U.S. workers and their families. Fact Sheet. https://www.epi.org/publication/why-america-needs-a-15-minimum-wage/

Ginther, D. K. & Johnson-Motoyama, M. (2017). Do state TANF policies affect child abuse and neglect? Paper Presented at the APPAM 39th Annual Fall Research Conference.

https://www.econ.iastate.edu/files/events/files/gintherjohnsonmotoyama_appam.pdf

Ha, Y., Collins, M. E., & Martino, D. (2015). Child care burden and the risk of child maltreatment among low-income working families. *Children and Youth Services Review*, 59, 19-27. https://doi.org/10.1016/j.childyouth.2015.10.008

Johnson-Motoyama, M., Ginter, D. K. Oslund, P., Jorgenson, L., Chung, Y., Phillips, R., Beer, O. W. J., Davis, S., & Sattler, P. L. (2022). Association between state supplemental nutritional assistance program policies, child protective services involvement, and foster care in the US, 2004-2016. JAMA Network Open, 5(7), e2221509. doi: 10.1001/jamanetworkopen.2022.21509. https://pubmed.ncbi.nlm.nih.gov/35816315/

Kovski, N. L., Hill, H. D., Mooney, S. J., Rivera, F. P., & Rowhani-Rashbar, A. (2022). Short-term effects of tax credits on rates of child maltreatment reports in the United States. Pediatrics, 150(1), e2021054939. https://doi.org/10.1542/peds.2021-054939

Masarik, A. S. & Conger, R. D. (2017). Stress and child development: A review of the family stress model. Current Opinion in Psychology, 13, 85-90. https://doi.org/10.1016/j.copsyc.2016.05.008

Meloy, M. E., Lipscomb, S. T., & Baron, M. J. (2015). Linking state child care and child welfare policies and populations: Implications for children, families, and policymakers. Children and Youth Services Review, 57, 30-39. https://doi.org/10.1016/j.childyouth.2015.07.008

Raissian, K. M. & Bullinger, L. R. (2017). Money matters: Does the minimum wage affect child maltreatment rates? Children and Youth Services Review, 72, 60-70. https://doi.org/10.1016/j.childyouth.2016.09.033

Ruhm, C. J. (2011). Policies to assist parents with young children. Future Child, 21(2), 37-68. doi: 10.1353/foc.2011.0015 https://www.ncbi.nlm.nih.gov/pmc/articles/PMC3202345/#__ffn_sectitle

Shanahan, M. E., Austin, A. E., & Berkoff, M. C. (2021). Prevalence of injuries among Medicaid enrolled infants prior to child abuse and neglect. Child Maltreatment, 27(2), 218-224. https://doi.org/10.1177/10775595211031651

Spencer, J. H. (2007). Neighborhood economic development effects of the earned income tax credit in Los Angeles: Poor places and policies for the working poor. Urban Affairs Review, 42(6), 851–873. https://doi.org/10.1177/1078087407300515

Steenland, M. W., Short, S., & Galarraga, O. (2021). Association between Rhode Island's paid family leave policy and postpartum care use. Obstetrics & Gynecology, 137(4), 728-730. doi: 10.1097/AOG.00000000000004303 https://journals.lww.com/greenjournal/citation/2021/04000/association_between_rhode_island_s_paid_family.26.asp x

United States Department of Labor. (n.d.). Fair Labor Standards Act advisor. https://webapps.dol.gov/elaws/faq/esa/flsa/002.htm?_ga=2.138502448.2005714778.1693851730-1957535615.1693851730

United States Department of Labor. (n.d.). Minimum wage. https://www.dol.gov/general/topic/wages/minimumwage

Williams, S. C., Dalela, R., & Vandivere, S. (February 23, 2022). In defining maltreatment, nearly half of states do not specifically exempt families' financial inability to provide. Child Trends. https://www.childtrends.org/blog/in-defining-maltreatment-nearly-half-of-states-do-not-specifically-exempt-families-financial-inability-to-provide

Wood, N. O. (March 29, 2018). A look past the cliff: Understanding Colorado's cliff effect pilot program. The Bell Policy Center. https://www.bellpolicy.org/2018/03/29/colorado-cliff-effect-pilot-program/

Yang, M. (2015). The effect of material hardship on child protective service involvement. Child Abuse Neglect, 41, 113-125. doi: 10.1016/j.chiabu.2014.05.009. https://pubmed.ncbi.nlm.nih.gov/24908518/

Yang, M., Maguire-Jack, K., Showalter, K., Kim, Y. K., & Slack, K. S. (2019). Child care subsidy and child maltreatment. Child & Family Social Work, 24(4), 547-554. https://doi.org/10.1111/cfs.12635